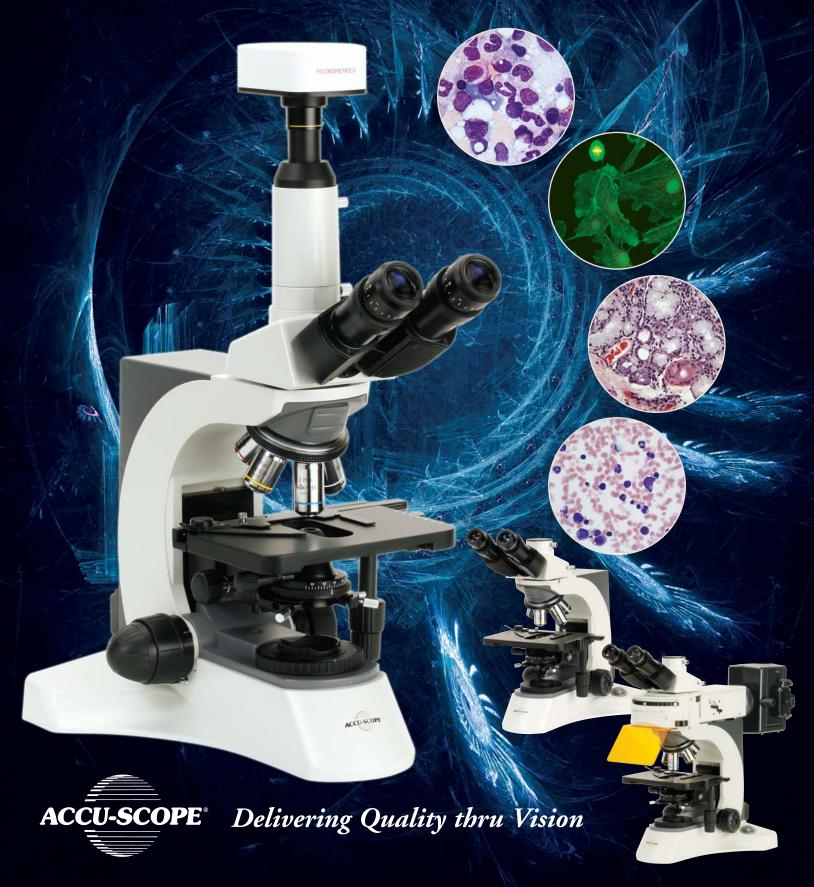
ACCU-SCOPE® microscopes are engineered to the highest quality standards





**6** Nosepiece

user comfort.

Inward facing quintuple revolving nosepiece enables maximum flexibility for a wide range of magnification observations and a variety of objective combinations. Objectives can be quickly and easily changed.

head with a variable inclination can provide additional

### Objectives

Featuring ACCU-SCOPE's AIS infinity optical system, which provides renowned resolution, contrast and clarity that is among the very best in this class of microscope.

### Stage

Graduated mechanical stage allows for easy recording of coordinates. Ergonomic low position coaxial control knobs allow the user to easily and comfortably move the slide across the stage. A hard coating protects the stage from scratches and wear. Movement range is 75mm (X) by 55mm (Y). A ceramic-coated graduated mechanical stage with right hand low position control and torque adjustment mechanism is also available. A user controlled upper stage limit allows the user to prevent damage to the objectives or the specimen.

### Condenser

The flip top achromatic N.A. 0.90 condenser provides optimal illumination for observation and photomicrography at all objective magnification levels from 2x to 100x. A N.A. 1.1 abbe condenser is also available to provide bright even illumination from 4x to 100x. The condenser is mounted on a rack and pinion and incorporates an iris diaphragm with position guide markings for each objective to maximize resolution, contrast control and ease of use.

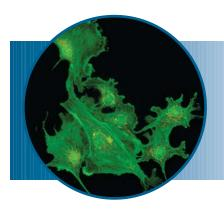
### G Field Iris Diaphragm

An advanced calibrated field iris diaphragm for Koehler illumination reduces extraneous light to deliver images with sharper contrast. Unmounted Ø 45mm filters can be placed quickly and easily on the filter holder above the aperture.

### Illuminator

A 6 volt 30 watt halogen Kohler illuminaton system provides bright, even illuminaton for all contrast techniques. The illuminator is pre-centered with an adjustable brightness control.





## Excellent Performance and Value in Routine Fluorescence Observation

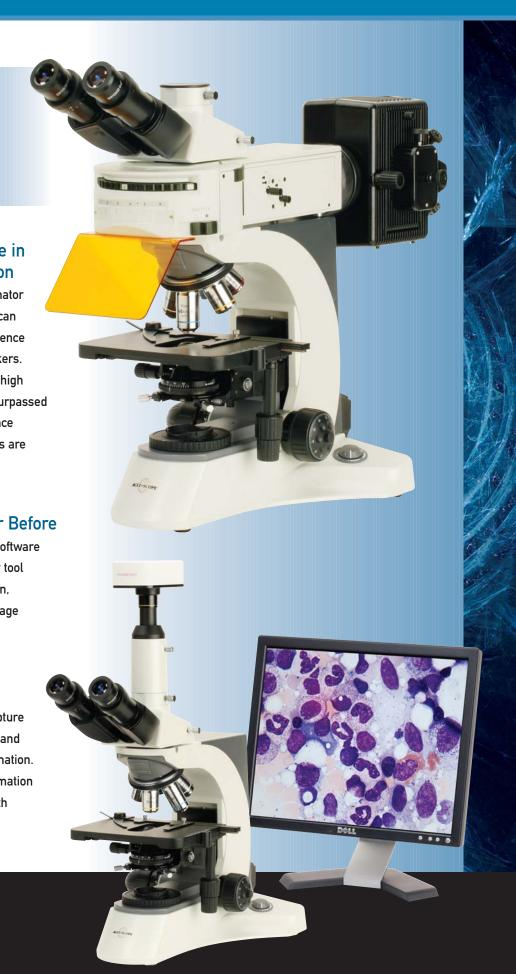
The 3025's reflected light fluorescence illuminator features a 6-position filter cube turret which can be rotated in either direction for user convenience and also features filter set identification markers. The integrated reflected light illuminator and high resolution AIS fluorite objectives provide unsurpassed performance and value for routine fluorescence observation. A wide variety of excitation cubes are available allowing users maximum flexibility.

# Digital Imaging Systems Make Documentation Easier Then Ever Before

Micrometrics® cameras and image analysis software with an integrated database is a user friendly tool for image archiving, measurement, annotation, advanced image processing, fluorescence image composition, multi-focus composition and spherical aberration correction.

### One Click Does It All

With Micrometrics® software the user can capture and save an image including the microscope and camera settings, specimen and patient information. Using the integrated database all of the information is linked to the image and can be recalled with one click.



### **3025 MICROSCOPE SERIES**

SPECIFICATIONS	
Optical System	AIS Infinity optical system
Viewing Bodies	Siedentopf style, viewing tube inclined 30°. Standard configuration Light distribution: Binocular 100%,
	binocular/photo 20%/80%. For fluorescence units light distribution is 100% binocular or 100% photo.
	A tilting ergonmic binocular viewing head is also available.
Eyepieces	Extra wide field focusable 10x eyepieces with a 22 mm field of view and eyeguards. Eyepieces accept 26mm reticles.
Nosepiece	Quintuple inward facing with positive click stops
Stage	Mechanical right handed, 185 x 142mm hard coated surface area, 75 x 55mm movement range
Condenser	Flip top achromatic condenser, N.A. 0.90 with built-in aperture iris diapghram
<b>Focusing Mechanism</b>	Coaxial coarse and fine focus mechanism with markings on fine focus knobs. Fine focus sensitivity 0.002mm
Illumination	6 volt 30 watt halogen, lamp is housed externally for Kohler illumination
Filters	Ø 45mm clear blue filter is standard. Optional frosted blue, green and yellow filters are available.
Stand	Cast alloy aluminium, Weight: 22 lbs.

#### **PRECONFIGURED SYSTEMS Specification with AIS Infinity Optical System** Catalog No. 3025 3025-EPI 3025PH AIS PL 2x 25-3172-PL AIS PL 4x 25-3173-PL AIS PL 10x 25-3174-PL AIS PL 20x Plan Achromat 25-3178-PL Brightfield AIS PL 40xR 25-3175-PL AIS PL 50xR oil 3179PL-15 AIS PL 100xR oil 25-3176-PL AIS PL F 4x 25-3173-F **AIS Infinity Objectives** AIS PL F 10x 25-3174-F Plan Fluorite AIS PL F 20x 25-3177-F AIS PL F 40xR 25-3175-F AIS PL F 100xR oil 25-3176-F AIS PL PH10x 25-3173-PH Plan Achromat AIS PL PH20x 25-3174-PH Phase AIS PL PH40xR 25-3175-PH AIS PL PH100xR oil 25-3176-PH EWF10x/22 focusable with rubber eyeguards **Eyepieces** 25-3113 Trinocular viewing head (Light distribution 100% 25-3158 binocular or 20% binocular / 80% trinocular) **Viewing Head** Trinocular viewing head (Light distribution 100% 25-3158-100 binocular or 100% trinocular) Ergonomic tilting binocular 25-3155-E **Photo/Video Adapters** Photo Tube 25-2000 0.52x c-mount camera adapter with photo tube 2005-5 **Mechanical Stage** Right hand, hard coated, scratch resistant 25-3213 Right hand, ceramic coated with tension control adjustments 25-3213-TA Condenser Flip top achromatic N.A. 0.90, 2x - 100x (flip out 2x and 4x) 25-3221-FT Turret phase condenser 5 position 25-3321-PH Abbe, N.A. 1.1 (4x - 100x) 25-3221 Illumination 6 volt 30 watt Koehler Illumination **Epi-Fluorescent** 6 position filter wheel, Lamphouse for 100w Mercury Lamp, Power Supply 25-3231 **Attachment** for Mercury Lamp, HBO 100W/2 mercury lamp, UV protection barrier **Optional Accessories** Multi-observation bodies from 2 to 5 viewing stations, polarizer set & darkfield

indicates standard accessory.



